


the van designed around you

Renault Trafic has been redesigned to bring maximum efficiency and personalisation to your journey. With the choice from 2 lengths, 2 roof heights and panel van or crew van versions, the Trafic range allows for customisation to find the right van for your day-to-day needs. The redesign of Trafic has optimised storage space and comfort throughout the cabin, enhancing the mobile office and connectivity features, making every journey with Trafic more enjoyable and efficient.



10 advanced driver assistance systems

up to 4.15m* load length



up to 8.9m³ load volume

up to 1166kg payload up to 2.5t towing capacity

84 litres of cabin storage





elegant functionality on the road



Dynamic and elegant, the exterior design of the Renault Trafic is above all functional. The C-shaped LED headlights and 30% larger electric-folding door mirrors (standard from Extra) bring a stylish look to the front of Trafic, while also providing greater visibility. The ergonomic load area allows you to maximise storage and makes it more convenient than ever to transfer cargo. Emphasising the elegance of Trafic, the 17" alloy wheels (standard from Extra) make a statement on the road and reflect the attention brought to even the smallest of details.



- up to 4.15m of load length thanks to the load-through bulkhead located underneath the passenger seat
 up to 8.9m³ of load volume



optimised load area



With its class-leading load length of 4.15m* using the load-through bulkhead under the passenger seat, and its capacity of towing up to 2.5 tonnes, nothing can stop the Renault Trafic. The ergonomically designed load area offers of up to 8.9m3 of volume, along with two LED lights as well as the 16 anchorage points* to maximise convenience.







- Mobile office: middle passenger seat folds down to present laptop and clipboard storage. Cabin also offers 84 litres of storage including 3 litre glovebox
- 2. wireless smartphone charger^
- 3. smartphone integration via AndroidAuto™ or Apple CarPlay™

premium and spacious cabin

The completely redesigned interior on Trafic brings some of the best features of the Renault Car range to the cabin, delivering a highly premium feel. A dashboard with chrome inserts and the 4.2" colour display on the instrument panel bring a true feel of quality to Trafic, along with the 84 litres of convenient storage solutions. Enjoy your journey from start to finish with the 8" EASY LINK multimedia system and stay connected through the smartphone integration brought by Android Auto or Apple CarPlay, all while charging your device on the wireless smartphone charger^.


*depending on versions. ^currently not available to order.

Android Auto™ is a trademark of Google Inc. Apple CarPlay™ is a trademark of Apple Inc.

Dashboard compartment covers are not available on right-hand drive vehicles.









crew van

With seating for up to 6 and a generous load area, Trafic Crew Van can adapt to suit your daily business activities. The glazed bulkhead separating the load area from the second row of seats brings enhanced visibility and additional driver safety when combined with the optional glazed rear doors.







driving made simple

Drive with complete peace of mind, Trafic will make your journeys safer. A range of advanced driver assistance systems⁽¹⁾ and safety devices allow you to travel with confidence.

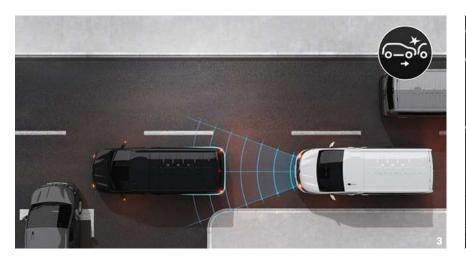
1. The 360° parking sensors


Front, rear and side sensors warn you of objects using an audible and visual signal. You no longer need to worry about damaging your bodywork (Optional).


2. Blind Spot Warning

This system warns the driver of vehicles in their blind spot and helps avoid collisions when manoeuvring. The driver is alerted by an LED light being activated in the corresponding door mirror (Optional).

(1) It is your responsibility to stay alert, drive safely and be in control of the vehicle at all times. Driver assist features have speed and other limitations and should not be relied on. For more information, please refer to the owner's manual or contact your local dealer.







an ever safer road

3. Active Emergency Braking System

This system is able to detect both moving and stationary vehicles. The driver is warned via a visual and audible alert, if the driver doesn't brake or doesn't brake hard enough the system supports with braking (Standard from Extra).

4. Adaptive Cruise Control

This allows you to maintain a safe distance from the vehicle in front. The system applies the brakes when this distance is too short and then accelerates once the road is clear again (Optional).

5. Lane Departure Warning

This system alerts the driver if they cross the central reservation line involuntarily (Standard from Extra Sport).

colours



Cumulus Blue(1)(3)(4)



Urban Grey⁽¹⁾



Glacier White(1)



Jet Black⁽²⁾



Highland Grey⁽²⁾



Slate Grey^{(2) (4)}



Carmin Red(2)(4)

	Glacier White 369	Urban Grey KPW	Cumulus Blue RQU	Jet Black D68	Highland Grey KQA	Slate Grey KNA	Carmin Red NPF
Start	•		-	0	0	0	0
Advance			-	0	0	0	0
Extra	•		•	0	0	0	0
Extra Sport	•			•			•

[:] standard. o:optional. -: not available.

(1) solid paint. (2) metallic paint. (3) not available with body coloured front bumper, door rail, rear tail light column and chrome grille. colours shown may vary in real life. (4) not available on high roof versions.

upholstery







'Java' upholstery

Panel vans / Crew vans

	Start	Advance	Extra	Extra Sport
'Kompo' upholstery			-	-
'Java' upholstery	-	-		

■:standard. o:optional.

wheels



16" 'Siras' wheel trim



17" 'Avens' alloy wheels



17" 'Avens' diamond cut alloy wheels

Panel vans/Crew vans

_	Start	Advance	Extra	Extra Sport
16" 'Siras' with large wheel stylers	•		-	-
17" 'Avens' alloy wheels	-	-		-
17" 'Avens' diamond cut alloy wheels	-	-	-	-

■: standard. o: optional.

tyres

Type of tyres		Sum	mer		All-weather
Tyre/wheel size	215/65 R16	205/65 R16	205/65 R16	215/60 R17	215/65 R16
Make	Goodyear EfficientGrip Cargo	Goodyear EfficientGrip Cargo	Bridgestone Duravis R660	Goodyear Efficient Grip Cargo	Continental VanContact 4Season
Fuel efficiency class	В	В	В	В	С
Wet grip class	A	A	А	A	A
Exterior noise (dB)	70 dBA AT 50 mph 63.9 dBA AT 30 mph	69 dBA AT 50 mph 61.9 dBA AT 30 mph	72 dBA AT 50 mph 67 dBA AT 30 mph	69 dBA AT 50 mph 62.7 dBA AT 30 mph	73 dBA AT 50 mph 67.1 dBA AT 30 mph

Start





16" 'Siras' wheels



Kompo



image shown is left-hand drive.

technology

- DAB radio with Bluetooth connectivity, USB socket and AUX input
- · 3.5" monochrome TFT driver information display
- · key 3 button folding with selective opening
- · 12v power socket (front)
- · 6 speed gearbox with gear shift indicator
- · ECO mode button

interior

- driver's seat with armrest height adjustable, lumbar adjustment
- · 'Kompo' upholstery
- · electric front windows
- · interior cabin lighting
- · steering wheel reach and rake adjustment
- $\cdot \ \text{dashboard with geometric grain} \\$
- · front passenger bench seat
- closed glove box

exterior

- · full LED headlights with C-shaped DRL
- · 16" steel wheel trims
- door mirrors heated with electric adjustment and external temperature sensor
- · left side loading door unglazed
- · rear doors unglazed, 180°
- · 80-litre fuel tank
- · 20-litre AdBlue tank
- · spare wheel with anti-theft spare wheel holder
- roof bar fixings

safety and security

- · Alarm Thatcham T1 volumetric alarm
- ESC (Electronic Stability Control) with Hill Start Assist and Grip Xtend
- anchorage points: 14 for Short wheel base (SWB) and 16 for Long wheel Base (LWB) weight allowed per anchorage ring: approximately 500kg
- · airbag driver
- full steel bulkhead
- · seatbelt reminder driver and passenger

- seatbelts 3 point height-adjustable seatbelts with pretensioners and load limiters
- deadlocking
- · ABS with EBD (Electronic Brake force Distribution)
- · remote central locking
- · electronic immobiliser
- · 4 disc brakes

crew van adds:

- · 2nd row of 3 passenger bench seat
- · glazed bulkhead
- · left and right side loading doors glazed
- front passenger bench seat with underseat storage
- · interior side panels up to windows

Advance (in addition to Start)





16" 'Siras' wheels



Kompo



image shown is left-hand drive.

technology

- EASY LINK display with 8" touchscreen, DAB radio, Bluetooth and USB ports
- smartphone integration with Android Auto $^{\text{TM}}$ and Apple CarPlay $^{\text{TM}}$

interior

- \cdot manual air conditioning with pollen filter
- mobile office (fold down middle passenger seat, with detachable A4 clipboard and laptop storage (not available on Crew Vans)
- · passenger bench seat with underseat storage

exterio

 body coloured door rail and rear tail light column with chrome grille

safety and security

- full steel bulkhead with load-through facility (not available on Crew Vans)
- wide view mirror (blind spot mirror in passenger sunvisor)
- · rear parking sensors

Extra (in addition to Advance)





17" 'Avens' alloy wheels





image shown is left-hand drive. dashboard storage is open on right-hand drive.

Java

technology

- EASY LINK navigation with 8" touchscreen, DAB radio, Bluetooth and USB ports
- smartphone integration with Android Auto™ and Apple CarPlay™
- connected navigation services 3 years included: Google search for places of interest, live traffic info and weather
- automatic headlights and rain sensitive front winers
- · 4.2" colour TFT driver information display

interio

- premium dashboard with horizontal grain and chrome styling
- · premium faux leather steering wheel
- · 'Java' upholstery
- · interior LED cabin lighting

exterior

- · 17" alloy wheels
- · body coloured front bumper and door mirrors
- · door mirrors electric folding

safety and security

- · 'Active Emergency Braking System'
- · 'Driver Attention Alert'
- front fog lights

crew van adds:

- · 2nd row of 3 passenger seats:
- individual seats with adjustable headrests, ISOFIX (left & right seat), 2 armrests and underseat storage
- left and right side loading doors glazed with opening windows

Extra Sport (in addition to Extra)





17" 'Avens' diamond cut alloy wheels



Java



 $image\ shown\ is\ left-hand\ drive.\ dashboard\ storage\ is\ open\ on\ right-hand\ drive.$

technology

· keyless entry

interior

· climate control

exterior

- · metallic paint
- · 17" alloy wheels with black inserts
- · body coloured side mouldings

safety and security

- · rear parking camera
- · 'Lane Departure Warning'
- · 'Traffic Sign Recognition'



accessories









- 1. side step pack (77 11 782 165)
- 2. short aerial (77 11 943 294)
- 3. chrome-finish fog light trim (26 1A 219 93R)
- 4. chrome door mirror shells and door handle covers (TBC) (77 11 947 908)
- 5. Customisation stickers bonnet sport stickers (65 09 232 38R)

Some accessories require the vehicle to be registered before fitment. Your selected dealer will be able to offer further advice on this and provide you with a quote for fitment for vehicles already in dealer stock. Accessories are fitted post production and may have an impact on WLTP fuel (actual) consumption and CO $_2$ figures

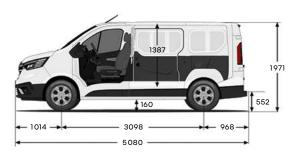
technical specifications

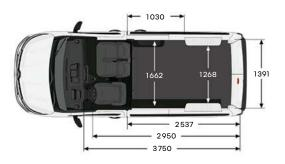
	Blue dCi 130	Blue dCi 150	Blue dCi 150 Auto EDC	Blue dCi 170	Blue dCi 170 Auto EDC
Engine capacity/number of cylinders/valves	1997/4/16	1997/4/16	1997/4/16	1997/4/16	1997/4/16
Max. power kW ECC (hp) at rpm	96 (130) at 3 500	110 (150) at 3 500	110 (150) at 3 500	125 (170) at 3 500	125 (170) at 3 500
Max. torque Nm ECC at rpm	320 at 1500	350 at 1500	350 at 1500	380 at 1500	380 at 1500
Type of injection		CO	ommon rail direct injection (2500 bo	ar)	
Fuel and tank volume (L)			diesel - 80		
Adblue® fuel tank volume (1) (L)			24.7		
Emission control standard			Euro 6 d-full		
Gearbox type	manual gearbox	manual gearbox	automatic gearbox dual clutch	manual gearbox	automatic gearbox dual clutch
Number of gears			6		
Maintenance interval			up to 24,000 miles/2 years (2)		
Performance					
Top speed (mph)	109	109	110	tbc	115
0-62 mph (s)	14.3	tbc	11.6	tbc	10.6
Fuel consumption and emissions (3)					
Certification cycle					
Combined fuel consumption (mpg)	tbc	tbc	39.2-39.8	39.8-40.4	tbc
CO ² emissions (g/km)	tbc	tbc	185-188	184-187	tbc
Steering					
Turning circle between kerbs (m)		shor	t wheelbase: 12.4 - Long wheelbase	e: 13.8	
Turning circle between walls (m)		shor	t wheelbase: 12.8 - Long wheelbase	e: 14.3	
Braking					
ABS with EBD (Electronic brake force distribution)			standard		
Front: ventilated disks - Rear: solid disks Ø/width (mm)			296/28 - 280/12		
Tyres					
Tyre/wheel size	standard : 205/65 R16 option : 215/60 R17"		standard : 21 option : 215/		

^{- =} not available...(1) homologation in progress. The actual consumption of fuel and AdBlue depends on the conditions of use of the vehicle, the equipment, the driving style of the driver and the load. (2) an engine consumes oil for lubricating and cooling its moving parts. it is normal to top up the oil once or several times between two changes. (3) WLTP figures shown are for comparability purposes. Actual real-world driving results may vary depending on factors such as weather conditions, driving styles, vehicle load or any accessories fitted after registration. Depending on options fitted WLTP figures may differ. Please consult with local dealer or refer to www.business.renault.co.uk/configurator for more information. (4) WLTP (Worldwide harmonized Light vehicles Test procedures): this new protocol makes it possible to obtain results much closer to those observed during the daily trips carried out than the NEDC protocol.

dimensions

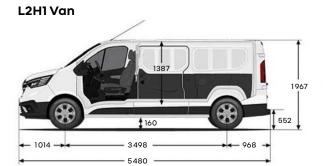
L1H1 Van

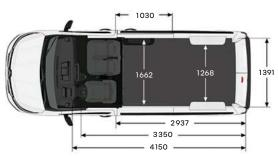












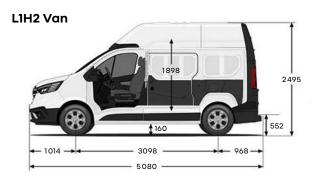


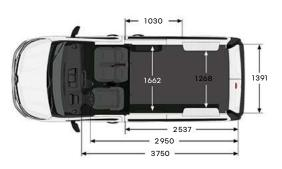


H1 Van dimensions (mm)	L1H1	L2H1
Maximum load volume (m³)	5,8	7,75
Exterior dimensions		
Overall length	5080	5480
Overall width with/without door mirrors	1956/2283	1956/2283
Overall height	1971	1967
Wheelbase length	3 098	3 4 9 8
Front overhang	1014	1014
Rearoverhang	968	968
Loading area		
Width x length of the load-through facility	510 x 222	510 x 222
Loading length on floor	2 5 3 7	2937
Loading length on floor (including load-through facility)	2950	3350
Loading length on floor (including load-through facility into footwell)	3750	4150
Loading length 400mm from the floor	tbc	2937
Loading length 1m from the floor	tbc	2650
Maximum loading area width	1662	1662
Width between wheel arches	1268	1268
Maximum loading area height	1387	1387
Sliding side door(s)		
Sliding side door entry width 600mm from the floor	907	907
Sliding side door entry 100mm from the floor	1030	1030
Sliding side door entry height	1284	1284

L1H1	L2H1	
1391	1391	
1320	1320	
552	552	
160	160	
	1391 1320 552	

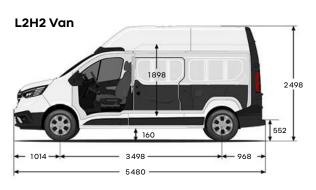
H1 Van weights and loads (kg)	L1H1	L2H1
Version	SL30	LL30
Gross vehicle weight	2900-3010	3010-3070
Kerb weight	1783 - 2066	1819 - 2102
Max payload	1227	1251
Max load on front axle	1625	1625
Max load on rear axle	1650	1650
Max towable weight		
Braked/unbraked Manual	750/2000 - 2500	750/2000 - 2500
Max towable weight		
Braked/unbraked Auto EDC	750/1690 - 1800	750/1630 - 1690

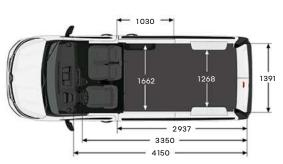














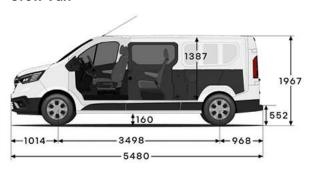


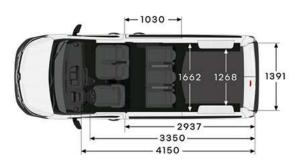
H2 Van dimensions (mm)	L1H2	L2H2
Maximum load volume (m³)	6,7	8,9
Exterior dimensions		
Overall length	5080	5480
Overall width with/without door mirrors	1956/2283	1956/2283
Overall height	2495	2498
Wheelbase length	3098	3 498
Front overhang	1014	1014
Rear overhang	968	968
Loading area		
Width x length of the load-through facility	510 x 222	510 x 222
Loading length on floor	2537	2937
Loading length on floor (including load-through facility)	2950	3350
Loading length on floor (including load-through facility into footwell)	3750	4150
Loading length 400mm from the floor	2537	2937
Loading length 1m from the floor	2250	2650
Maximum loading area width	1662	1662
Width between wheel arches	1268	1268
Maximum loading area height	1898	1898
Sliding side door(s)		
Sliding side door entry width 600mm from the floor	907	907
Sliding side door entry 100mm from the floor	1030	1030
Sliding side door entry height	1284	1284

Dimensions H2 van (mm)	L1H2	L2H2	
Rear door			
Entry width 70mm from the floor	1391	1391	
Entry height	1820	1820	
Loading sill	552	552	
Ground clearance	160	160	

H2 Van weights and loads (kg)	L1H2	L2H2	
Version	SH30	LH30	
Gross vehicle weight	2900	3010	
Kerb weight	1943 - 1965	1978 - 2001	
Max payload	935 - 957	1009 - 1032	
Max load on front axle	1625	1625	
Max load on rear axle	1650	1650	
Max towable weight (Braked/unbraked Manual)	750/2500	750/2500	

Crew Van









DIMENSIONS (mm)	LL30
Load volume (m³)	4.0
Exterior dimensions	
Wheelbase	3,498
Overall length	5,480
Front overhang	1,014
Rear overhang	968
Overall width with/without door mirrors	2,283/1956
Width between wheel arches	1,268
Loading area	
Loading area length at 400mm from the floor	1,819
Loading area length at floor	2,314 - 2,423
Width * length of the opening under passenger bench seat	225*1220
Maximum loading area width	1,662
Sliding side door(s)	
Sliding door sill width at 600mm from the floor	907
Sliding door sill width at 100mm from the floor	1,030
Sliding door sill height	1,284
Reardoor	
Loading sill height (unladen)	552
Ground clearance	160

	Advance	E	xtra	Extra Sport			
Weights (kg)	Blue dCi 130	Blue dCi 150	Blue dCi 170 Auto	Blue dCi 150	Blue dCi 170 Auto		
Gross Vehicle Weight	oss Vehicle Weight 3,070 3,		3,070	3,070	3,070		
Gross Train Weight	5,570	5,570	4,700	5,570	4,700		
Maximum Payload*	881	1,013	988	1,012	987		
Roof Payload	200	:	200		200		
Kerb Weight*	2,039	2,057	2,082	2,058	2,083		
1º axle kerb weight (Kg)	1,306	1,306	1,331	1,306	1,331		
2° axle kerb weight (Kg)	840	840	840	840	840		
Max Weight on front axle	1,625	1,625	1,625 1,625		1,625 1,625 1,		1,625
Max Weight on rear axle	1,650	1,650	1,650	1,650	1,650		
Braked trailer capacity	2,500	2,500) 1,630 2,500		1,630		
Unbraked trailer capacity	750	750	750	750	750		

pricing

Trafic panel van	WLTP CO₂ (g/km) [†]	Fuel type	Combined fuel consumption (mpg) [†]	Basic price (£)	VAT 20% (£)	VED 2021/22	Total retail price (£)*	On the road price*
Start								
SL30 Blue dCi 130 Start Panel Van MY23	182	Diesel	40.4	25,500	5,100	£290	30,600	£31,645
SL30 Blue dCi 150 Start Panel Van MY23	182	Diesel	40.4	26,250	5,250	£290	31,500	£32,545
SH30 Blue dCi 150 Start Panel Van MY23	182	Diesel	34.9	27,250	5,450	£290	32,700	£33,745
LL30 Blue dCi 130 Start Panel Van MY23	184	Diesel	39.8	26,250	5,250	£290	31,500	£32,545
LL30 Blue dCi 150 Start Panel Van MY23	184	Diesel	39.8	27,000	5,400	£290	32,400	£33,445
LH30 Blue dCi 150 Start Panel Van MY23	184	Diesel	34.9	28,000	5,600	£290	33,600	£34,645
Advance								
SL30 Blue dCi 130 Advance Panel Van MY23	186	Diesel	40.4	27,000	5,400	£290	32,400	£33,445
SL30 Blue dCi 150 Advance Panel Van MY23	186	Diesel	40.4	27,750	5,550	£290	33,300	£34,345
SL30 Blue dCi 150 Auto EDC Advance Panel Van MY23	186	Diesel	39.8	29,750	5,950	£290	35,700	£36,745
LL30 Blue dCi 130 Advance Panel Van MY23	213	Diesel	39.8	27,750	5,550	£290	33,300	£34,345
LL30 Blue dCi 150 Advance Panel Van MY23	186	Diesel	39.8	28,500	5,700	£290	34,200	£35,245
LL30 Blue dCi 150 Auto EDC Advance Panel Van MY23	183	Diesel	39.2	30,500	6,100	£290	36,600	£37,645
Extra								
SL30 Blue dCi 130 Extra Panel Van MY23	184	Diesel	40.4	28,500	5,700	£290	34,200	£35,245
SL30 Blue dCi 150 Extra Panel Van MY23	185	Diesel	40.4	29,250	5,850	£290	35,100	£36,145
SL30 Blue dCi 150 Auto EDC Extra Panel Van MY23	185	Diesel	39.8	31,250	6,250	£290	37,500	£38,545
LL30 Blue dCi 130 Extra Panel Van MY23	185	Diesel	39.8	29,250	5,850	£290	35,100	£36,145
LL30 Blue dCi 150 Extra Panel Van MY23	211	Diesel	39.8	30,000	6,000	£290	36,000	£37,045
LL30 Blue dCi 150 Auto EDC Extra Panel Van MY23	186	Diesel	39.2	32,000	6,400	£290	38,400	£39,445
Extra Sport								
SL30 Blue dCi 150 Extra Sport Panel Van MY23	186	Diesel	39.8	30,750	6,150	£290	36,900	£37,945
SL30 Blue dCi 170 Auto EDC Extra Sport Panel Van MY23	186	Diesel	39.8	33,500	6,700	£290	40,200	£41,245
LL30 Blue dCi 150 Extra Sport Panel Van MY23	187	Diesel	39.8	31,500	6,300	£290	37,800	£38,845
LL30 Blue dCi 170 Auto EDC Extra Sport Panel Van MY23	184	Diesel	39.2	34,250	6,850	£290	41,100	£42,145

pricing

Trafic crew van	WLTP CO₂ (g/km) [†]	Fuel type	Combined fuel consumption (mpg)†	Basic price (£)	VAT 20% (£)	VED 2021/22	Total retail price (£)*	On the road price*
Advance - 6 seats								
LL30 Blue dCi 130 Advance Crew Van MY23	190	Diesel	39.2	30,250	6,050	£290	36,300	£37,345
Extra - 6 seats								
LL30 Blue dCi 150 Extra Crew Van MY23	191	Diesel	38.7	32,500	6,500	£290	39,000	£40,045
Extra Sport - 6 seats		,						_
LL30 Blue dCi 150 Extra Sport Crew Van MY23	191	Diesel	38.7	34,000	6,800	£290	40,800	£41,845
LL30 Blue dCi 170 Auto EDC Extra Sport Crew Van MY23	192	Diesel	38.7	36,750	7,350	£290	44,100	£45,145

*All prices shown are the manufacturer's recommended retail prices. The "On The Road" price Includes delivery to the dealer premises, number plates. 12 months government road fund licence (depending on CO₂ emissions) and the First Registration Fee of £55. Other goods or services supplied by agreement between the customer and the dealer are not included. TWLTP figures shown are for comparability purposes. Actual real-world driving results may vary depending on factors such as weather conditions, driving styles, vehicle load or any accessories fitted after registration. Depending on options fitted WLTP figures may differ. Please consult with local dealer or refer to www.business.renault.co.uk/configurator for more information.

LCV service plan		MRRP (inc VAT)
Manual	5 Years / 66,000 miles	£1,270
Automatic	5 Years / 66,000 miles	£1,695

LCV extended warranty	MRRP (inc VAT)
5 Years / 100,000 miles	£630

Service Plan Terms & Conditions The Service Plan offer is available on all LCV's. Valid at participating Renault dealers only and may be purchased up to 12 months after registration or before the first service (whichever is sooner). Vehicles must be ordered between 04 October 2022 to 31 December 2022 and registered to 31 March 2023.

The Renault Service plan covers the manufacturer's minimum maintenance programme requirements for the term of the Service Plan purchased (refer to the Warranty and Service sheet in the Handover Document wallet for details). The plan ends when you reach the age or mileage limit (whichever comes first). Services must be carried out in line with the manufacturer's minimum maintenance programme requirements and servicing intervals within +/-I month or 1,000 miles of the service interval and can only be carried out at a Renault Approved outlet. Service plans do not oover wear and tear items such as (but not limited to lyres, wiper blades or brackes. For Service plan full Terms & Conditions visit www.renoult.co.ul/gowers. Cannot be part exchanged, refunded or transferred. All prices quoted are MRRP.

Extended Warranty Terms & Conditions The Extended Warranties are available on all LCV's. Valid at participating Renault dealers only and are available to purchase from first date of registration and may be purchased up to 12 months after registration. For full Extended Warranty Terms and Conditions visit www.renault.co.uk/extensions-of-warranties

options

-	Start		Adv	ance	Ex	tra	Extra	Sport			
	Po	nel	Panel	Crew	Panel	Crew	Panel	Crew	D!-		T . 4l
-	Low	High	Low	Low	Low	Low	Low	Low	Basic Price	Vat	Total Retail Price
	roof	roof	roof	roof	roof	roof	roof	roof			
Connectivity Technology Pouls (III)											
Technology Pack (11) EASY LINK navigation with 8" touchscreen, DAB radio, Bluetooth, USB ports and compatible with Apple CarPlay (11)											
& Android Auto [™]	0	0	-	-	-	-	-	-	£990	£198	£1,188
Connected navigation services - 3 years included: Google search for places of interest, live traffic info and weather Smartphone dock											,
Hands-free key card with push button stop/start function											
Additional key (third)	0	0	0	0	0	0	0	0	£55	£11	£66
Battery interface	0	0	0	0	0	0	0	0	£50	£10	£60
Conversion interface box	0	0	0	0	0	0	0	0	£150	£30	£180
EASY CONNECT dongle - adapter for fleet connectivity services	0	0	0	0	0	0	0	0	£150	£30	£180
EASY LINK display with 8" touchscreen, DAB radio, Bluetooth, USB ports and compatible with Apple CarPlay™ & Android Auto™	0	0	•	•	-	-	-	-	£450	£90	£540
EASY LINK navigation with 8" touchscreen, DAB radio, Bluetooth, USB ports and compatible with Apple CarPlay™	0	0	0	0					£800	£160	£960
& Android Auto ^{M (1)} Connected navigation services - 3 years included: Google search for places of interest, live traffic info and weather	£8	00	£3	50	•	•	•	•	£350	£160	£960
Hands-free keycard with push button stop/start function	0	0	0	_	0	0			£150	£30	£180
Wireless smartphone charger	0	0	0	0	0	0	0	0		ently not o	
Without spare wheel	0	0	0	0	0	0	0	0		o Cost O	
comfort & convenience											_
Comfort Pack 1 ⁽⁹⁾ Heated driver's seat with non-heated passenger 2 seat bench or Heated driver's and heated passenger seat ⁽²⁾	0	0	_	_	_	_	_	_	£990	£198	£1,188
Manual air conditoning with pollen filter			,			,		,			
2nd row of passenger seat with two dividing armrests Individual seats with ISOFIX (left and right seats) and underseat storage Left and right side loading doors - glazed with opening windows	-	-	-	0	-		-	•	£950	£190	£1,140
Comfort Pack 3 (9) (18)	0	0	0	0	0	0			£1,200	£240	£1,440
Heated driver's seat with non-heated passenger 2 seat bench or Heated driver's and heated passenger seat (2)								-		070	
Climate control	£1,	200		£3				£350	£70	£420	
Luxe Pack ⁽²⁴⁾ 3 individual interior roof mounted spotlights for the 2nd row 2x15w roof mounted speakers for the 2nd row Reclining ability of the 2nd row of seats	-	-	-	-	-	0	-	0	£1,450	£290	£1,740
2x sunblinds	0	0	0	0	0	0			£200	£40	£240
Climate control (18)	£1,050			.00		00	•	•	£1,050	£210	£1,260
Delete bulkhead (28)	0	0	0	-	0	-	0	-	r	no cost op	tion
Door mirrors - electric folding	0	0	0	0		-	•	-	£50	£10	£60
Easy clean polypropylene side pannels (25)	0	0	0	0	0	0	0	0	£600	£120	£720
Heated driver's and heated single passenger seat (9)	0	0	0	0	0	0	0	0	£200	£40	£240
Heated driver's seat with non heated passenger 2 seat bench (9)	0	0	0	0	0	0	0	0	£200	£40	£240
Interior side panels - load area (1)	0	0	0	-	0	-	0	-	£50	£10	£60
LED loadspace lighting	0	0	0	0	0	0	0	0	£250	£50	£300
Manual air conditoning with pollen filter	0	0	-	•	-	-	-	-	£850	£170	£1,020
Single passenger's seat - height and lumbar adjustment with armrest (23) Plylining - reinforced resin coated plywood floor	0	0	0	0	0	0	0	0	£275	no cost op £55	£330
Plylining - resin coated plywood floor	0	0	0	0	0	0	0	0	£175	£35	£210
Plylining - sides and resin coated plywood floor	0	0	0	0	0	0	0	0	£630	£126	£756
Plylining - sides and reinforced resin coated plywood floor	0	0	0	0	0	0	0	0	£730	£146	£876
doors & windows										20	
Glazing pack1 (16)											-
Heated rear window with rear wipers											
Glazed 180° opening rear doors Glazed right-side loading doors with an opening window	0	0	0	-	0	-	0	-	£810	£162	£972
Glazed rear quarter panels Glazed left side loading door with an opening window											
Glazing pack 2 (16)											
Heated rear window with rear wipers Glazed tailgate											
Glazed right-side loading door with an opening window	0	-	0	-	0	-	0	-	£855	£171	£1,026
Glazed rear quarter panels Glazed left side loading door with an opening window											
Extra-tinted windows	0	0	0	0	0	0	0	0	£175	£35	£210
Glazing for side loading doors - non-opening windows (both) (21)	0	0	0	•	0	-	0	-	£210	£42	£252
									-		

0

options

•	Start		Advance		Ex	tra	Extra	Sport			
	Pa	nel	Panel	Crew	Panel	Crew	Panel	Crew	D!-		T -4I
	Low	High roof	Low	Low roof	Low roof	Low roof	Low roof	Low roof	Basic Price	Vat	Total Retail Price
Opening windows in glazed side loading doors (both) (21)	0	0	0	-	0		0		£280	£56	£336
Rear quarter panels - glazed (16)	0	0	0	-	0	-	0	-	£100	£20	£120
Rear doors - 180° glazed, heated with rear wipers (17)	0	0	0	0	0	0	0	0	£150	£30	£180
Rear doors - 270° unalazed - LWB only	0	-	0	0	0	0	0	0	£250	£50	£300
Rear doors - 270° glazed - LWB only (17)	0	-	0	0	0	0	0	0	£300	£60	£360
Rear tailgate - glazed, heated with rear wipers (17)	0	-	0	0	0	0	0	0	£200	£40	£240
Right Side loading door - unglazed	0	0	0	-	0	-	0	-	£300	£60	£360
driver assistance & safety											
Advanced Driver Assist Pack 1 (3) (4) (6) (13) (15) (20) (22) Active Emergency Braking System Over Speed Prevention Blind Spot Warning Lane Departure Warning Automatic high-beam Adaptive Cruise Control	0	-	0	0	-	-	-	-	£1,320	£264	£1,584
Advanced Driver Assist Pack 2 ⁽³⁾⁽⁵⁾⁽⁵⁾⁽²⁰⁾ Active Emergency Braking System Over Speed Prevention Blind Spot Warning Lane Departure Warning Automatic high-beam	0	-	0	O	-	-	-	-	£1,220	£244	£1,464
Advanced Driver Assist Pack 3 ^{(4)(5) (22)} Active Emergency Braking System Adaptive Cruise Control	0	0	0	0	-	-	-	-	£700	£140	£840
Parking Pack (5) (0) (27)	o	-	0	0	0	0	0	0	£745	£149	£894
Faiking Fack. 360° parking sensors with rear parking camera	£7	45	£5	25	£5	25	£2	50	£525	£105	£630
									£250	£50	£300
Safety Pack ⁽⁵⁾ Automatic high-beam Traffic Sign Recognition	0	0	0	0	0	0	-	-	£220	£44	£264
Visibility Pack Automatic headlights and rain sensitive front wipers Front fog lights	0	0	0	0	•	•	-	-	£270	£54	£324
4.2" TFT colour driver information display	0	0	0	0		•		•	£50	£10	£60
Active Emergency Braking System (5)	0	0	0	0	•	•	•	•	£450	£90	£540
Adaptive Cruise Control (26)	-	-	-	-	0	0	0	0	£400	£80	£480
Airbag - front passenger with deactivation	0	0	0	0	0	0	0	0	£235	£47	£282
Airbag - front lateral, curtain and front passenger with deactivation	0	0	0	0	0	0	0	0	£690	£138	£828
_All-weather tyres (8)	0	0	0	0	0	0	0	0	£200	£40	£240
Automatic high-beam (5)	0	0	0	0	0	0	0	0	£120	£24	£144
Blind Spot Warning (8) (15)	0	0	0	0	0	0	0	0	£100	£20	£120
Driver Attention Alert (14)	0	0	0	0	•	-	•		£150	£30	£180
E-Call - automated emergency call (10)	0	0	0	0	0	0	0	0	£50	£10	£60
Engine speed limiter (56mph/90kmh or 62mph/100kmh or 68mph/110kmh)	0	0	0	0	0	0	0	0	£65	£13	£78
Lane Departure Warning (5)	0	0	0	0	0	0	-	•	£500	£100	£600
Over Speed Prevention (5) (20)	0	0	0	0	0	0	0	0	£150	£30	£180
Rear parking sensors	0	0	-						£220	£44	£264
Rear parking camera ⁽¹⁰⁾ [14]	0	-	0	0	0	0			£375	£75	£450
Rear view assist camera (14)(19)	0	-	0	0	0	0	0	0	£800	£160	£960
Tow Bar - Swan Neck with 13 PIN Socket	0	0	0	0	0	0	0	0	£340	£68	£408
Traffic Sign Recognition (6)	0	0	0	0	0	0	-		£150	£30	£180
Tyre pressure monitoring system	0	0	0	0	0	0	0	0	£100	£20	£120
Wide view mirror	0	0							£50	£10	£60
style											
Look Pack 0 Premium faux leather steering wheel 17" 'Avens' alloy wheels	0	0	0	0	-	•	-	-	£800	£160	£960
Metallic paint	0	0	0	0	0	0			£500	£100	£600

^{■:} standard. o:optional. -:not available. (1) Not available with other plylining options (2) Must be taken with passenger's seat - height and lumbar adjustment with armrest (3) Must be taken with 360° parking sensors (4) Must be ordered with hands-free keycard (5) Must be taken with 4.2" TFT colour driver information display (6) Only available with rear doors - 180° glazed (7) Not available with all-weather tyres (8) Must be taken with 16" steel wheels (9) Must be taken with armrest taken with 16" steel wheels (9) Must be taken with 16" steel wheels (9) Must be taken with 16" steel wheels (9) Must be taken with 16" steel wheels (10) Must be ta

further information

Vehicle	Classed As	Delivery to Dealer and Number Plates*	Vehicle Excise Duty	First Registration Fee	Total
Trafic	Van	£700	£290	£55	£1,045

Information correct at time of publication *Inc VAT

Renault Pro+, the specialist brand



You're the expert in your field and at Renault Pro+ we're here to guide you through ours. We're passionate about delivering products and services to move your business forward. So when you choose to partner with Renault Pro+ you can expect:

specialist network

Renault Pro+ Centres have a dedicated commercial vehicle specialist. So whatever you're seeking advice on, there's always someone to help.

business commitment

Come rain or shine, we have a set of commitments in place to help maximise uptime and minimise downtime.

the future today - 100% electric

Renault Pro+ has been building, selling and maintaining electric vans since 2011. So when you're looking to make the switch, you know who to speak to.

a tailored approach

Your vehicles are as unique as your business. That's why we have a programme of conversions to deliver exactly the product you want. From 'off the shelf' conversions to a more bespoke approach. We'll guide you through.

Renault services

3 years warranty

Your vehicle is covered by a warranty package for up to 3 years from date of first registration (unlimited mileage during the first 24 months, followed by a further 1 year limited to a total mileage of 100,000). Your Renault Dealer is able to repair or replace without charge, parts that are found to have a material or assembly defect that is recognised by Renault. The paintwork warranty runs for 3 years and the anti-corrosion warranty for 12 years.

For Warranty Terms and Conditions please visit www.renault.co.uk/warranty

3 years Renault assistance

Should you need it, we'll provide emergency roadside repairs or tow you to the nearest Renault Dealer. This service is available 24 hours a day and is provided for 36 months from the date of first registration (unlimited mileage for first 24 months, then limited to a total of 100,000 miles or 3 years, whichever comes first). Assistance is provided within the UK & Northern Ireland only at roadside, home and includes national recovery and onward travel. Assistance applies to mechanical or electrical defects which are covered by warranty.

For Renault Assistance and Terms and Conditions please visit www.renault.co.uk/assistance

LCV service plans & extended warranties

Renault's LCV Service Plans are the ultimate package to provide care free servicing for your new Renault LCV.

It really is the hassle free way to take care of your Renault and benefits from:

- Inflation Proof Servicing You know exactly what you'll pay and there are no hidden costs
- Peace of Mind No matter where life takes you, we'll be there in over 5000 workshops across Europe
- Renault Expertise & Quality Our highly trained technicians know your Renault inside out

The Renault LCV Service Plan contains Renault services inline with the manufacturer's service schedule, plus comes with a complimentary vehicle safety check to ensure your Renault is in the best condition possible.

Renault LCV Extended Warranty enhancements also available. Refer to the Price Guide for more details.

service intervals

24,000 miles / 2 years

Renault Network Services

No-one is better placed than Renault to maintain, fit and repair your Renault, fast. The Renault Minute (maintenance and repair with no appointment necessary) and Renault Rapide Bodycare (bumper scuffs, dings and dents, windscreen, stone chips and interior repairs...) services deliver the highest level of repair and maintenance and offer a full year's guarantee on Original Renault Parts. And don't forget to have a look at our wide range of additional equipment and accessories!

Renault iCare

Renault iCare is an innovative Service, Maintenance & Repair product that supplies Business customers with a fully supported, managed hassle free service and maintenance package.

Renault iCare is a "Pay-As-You-Go" product that insures your vehicle is maintained by Renault technical experts when work is required.

iCare provides the following benefits:

- Full Service, Maintenance & Repair cover in the Renault Dealer Network
- Tyres can be included within the contract at an additional fixed cost
- Ancillary equipment can also be included (at an additional fixed monthly cost)
- Excludes: Damage/Neglect/Abuse/Glass & Bulbs
- · A fixed, pre agreed pence per mile rate
- · No excess mileage charges at the end of the contract
- · No pooled mileage administration
- · Minimalise downtime


For more information and to obtain a quote based on your requirements, please speak to your local Renault Business dealer or visit www.renault.co.uk/icare

customer relations

Renault knows the value of communicating with its customers and we have established effective ways to keep in touch with you. If, after speaking to your local Renault dealership, you are not completely satisfied, please contact the Renault UK Customer Relations Team on 0344 3350000† (Mon-Fri 8.00am to 6.00pm, Closed on Bank Holidays. Live Chat Mon-Fri 8.00am to 9.00pm). You can also visit our website www.renault.co.uk or write to us at: Renault UK Ltd, The Rivers Office Park, Denham Way, Maple Cross, Rickmansworth, Hertfordshire, WD3 9YS.

finance options*

There are a wide variety of ways in which the purchase of a new vehicle can be financed. Renault Finance offers all of them, so whether you're a fleet buyer or private buyer, Renault Finance is ideally placed to tell you which plan or combination of plans best suits your needs and circumstances.



Configure your Renault Trafic at Business.Renault.co.uk

Although every effort has been made to ensure that the information contained within this brochure is as accurate and up to date as possible, Renault U.K. reserves the right to modify its models without notice, including their characteristics, specifications, equipment and accessories. Brochures inevitably become out of date or inaccurate in some respects, in that such characteristics, specifications, equipment or accessories may be changed after the publication date given below and can differ from the descriptions given or the photos displayed. It is therefore necessary to check with your Renault dealer before purchasing any product that the characteristics, specifications, equipment or accessories of the vehicle on order are as advertised.

Publicis - photo credits: M. Hanisch, Prodigious, © Renault Marketing 3D-Commerce, RCD, Pagécran - online only - November 2022.

